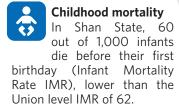
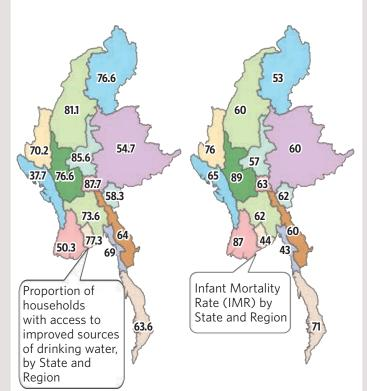
Drinking water 54.7% of all household's main source of drinking water is classified as an improved water source. At the Union level the figure is 69.5%.









The Under-5 Mortality Rate for Shan State is 70 deaths per live

births, again lower than the Union level rate of 72.

Life expectancy



A person in Shan State lives on average until the age of 67.2 years, higher than the Union life expectancy of 66.8 years.



Housing amenities

33.4% of households use electricity as their main source of energy for lighting; there are wide disparities between State/Region and urban and rural areas. At the Union level it is 32.4%.



76.7% of households use firewood as their main source of energy for cooking. At the Union level it is 69.2%.





The Main Census Results
can be downloaded at:
www.dop.gov.mm
or http://myanmar.unfpa.org/census

2014 Myanmar Population and Housing Census

A Changing Population: Shan State Figures at a Glance

May 2015



Shan State Figures at a Glance

Population (March 2014)

Total 5,824,432

Male 2,910,710(50%) Female 2,913,722 (50%)

Sex ratio 100 males per 100 females

Urban 1,395,847 (24%) Rural 4,428,585 (76%)

% of total population 11.3%

Population Density 37.4 persons per Km²





Department of Population, Ministry of Immigration and Population with technical support from UNFPA

How has the population of Shan State changed between 1973, 1983 and 2014? 5,824,432 3,716,841 3,179,546

The population of Shan State ranks fourth in size when compared with other States/Regions in the country.

Population density The population density for Shan State is 37 persons per Km² among the lowest in the country, ranking eleventh when compared to other States/Regions. The Union level population density is 76 persons per Km²

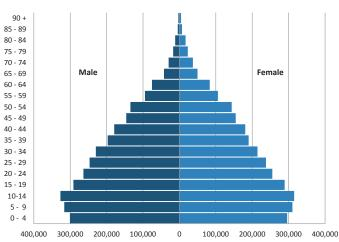
Population composition





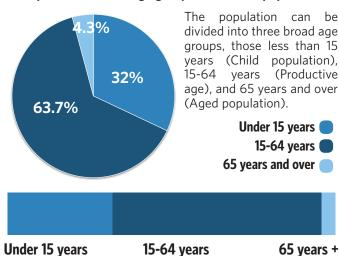
50% of the population are male and 50% are female.

Population Pyramid of Shan State, 2014



The population pyramid for Shan State in 2014 is pot-shaped; an almost similar shape to the Union population pyramid. This shape implies declining birthrates in the population and a bulge in the population aged 10 - 14 years.

Proportion of broad age groups in the total population



Dependency Ratio

1.865.293

In Shan State the Total Dependency Ratio was 56.9 in 2014. The dependency ratio measures the pressure on the productive population. The Total Dependency Ratio at the Union Level was 52.5 in 2014.

3.712.196





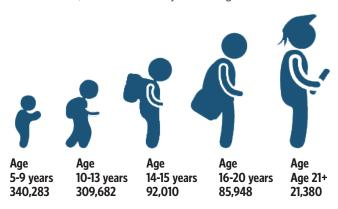
Literacy

Out of 3,715,553 people aged fifteen years and over, 2,400,983 reported that they were able to read and write. The literacy rate for Shan State is 64.6%. lower than the Union literacy rate of 89.5%. Literacy rates are higher for males (70.3%) than females (59.4%).



School attendance

Out of a population of 4,909,968 persons aged 5 years and over living in conventional households, 849.303 are currently attending school.





246.943

Labour force participation rate

77.5% of all people who are of working age (15-64) were in the labour force. The proportion of males in the labour force is higher (88.6%) than females (66.4%)



Housing conditions

87.1% of households in Shan State own their house; the Union Level figure is 85.5%.